

Black Belt Grading requirements

Contents

Grading Sheets for:



Cho Dan Bo

1st. Dan

2nd Dan

3rd.Dan

4th. Dan

5th. Dan

6th. Dan

7th. Dan



Black Belt Punching Mitt Routines

Weapons Wheel

Poomse Patters in Korean for:

Koryo

Keumgung

Taebek

Pyongwon

Sipjin

Jitae

Chonkwon

The Path to Black Belt

The Path to Black Belt

The following information is designed to paint a clear picture of what is required and what you will achieve on your journey to black belt and beyond.



Going from white belt to black belt takes around 4-5 years on average. If you didn't miss a grading it would take 33 months, almost 3 years. In reality 4-5 years is more likely as you are expected to miss a few gradings along the way.

We've done our best here to cover all the FAQ's at each stage. Each stage is different and may have different requirements to get to the next level. We've also given many tips on what to expect along the way so there's no surprises, or things you may not have been aware of.

As parents I would encourage you to read ahead, and not just your (child's) belt level to get an overall picture of the entire journey. This will really help when your child becomes a bit disheartened at not earning stripes so easily in the higher levels and possibly missing gradings. Missing gradings is not the issue per-say, that's expected to happen, knowing the road ahead and managing your child's perspective is the key to keeping them on path.

We make this guarantee to every person who joins our club. 100% guarantee that you will make it to black belt, if you don't give up of course. We can't guarantee how long it will take – everyone learns at different rates, some people can make training a lot more than others, children's age also plays a major part, but as long as you don't give up, you'll make it.

Becoming a black belt has nothing at all to do with skill, nothing! Every single black belt at our club has one thing in common though – we refused to give up when the going got tough. Somehow we found the will and the way to continue. Quitting is easy and I'm sure most of our black belts seriously considered it more than once, but we didn't quit, we found a way and made it.

No one ever said it was going to be easy, or that everything to do with Taekwondo was always going to be fun. There will be great times and there will be tough times. One thing is for sure though – it'll be worth it!!! Ask any black belt.



At Red Belt 3 stripe

Overview:

Red 3 stripe is the most difficult and demanding step so far on your journey to black belt. Moving beyond this point takes extreme dedication, intense training and tremendous family support.



The next grading from here is to Cho Dan Bo, which translates as probationary black belt. Cho Dan Bo is basically half of your black belt grading so the skills need to be precise.

The most difficult aspect is re-learning all of the coloured belt patterns. This takes a great deal of time and students need to make the time to practice at home as well as at training. You will never get enough hours at training alone to get to Cho Dan Bo. Home practice is essential. Most students will remain at this level for 6-9 months.

Family support is crucial at this point to keep them positive and focussed on what they are about to achieve.

It's not an easy task but its definitely worth it!

The black belt syllabus is to be used for this and all future gradings. The file is available for download on the website.


Training frequency:

At least four times a week plus home practice is recommended.

Special requirements:

Sparring class - All Students at this level should be attending sparring sessions regularly, at least once a week. The black belt grading coming up after Cho Dan Bo will require 11 rounds of continuous full contact sparring and students need to be well prepared.

Team Tournament – All students must enter at least one Team Tournament per year.



At Cho Dan Bo

Overview:

Cho Dan Bo is the probationary black belt level. When grading to your black belt you'll be required to repeat all of your Cho Dan Bo grading, plus everything else needed for black belt which includes:



11 rounds of contact sparring, weapons defence, Koryo pattern step by step in Korean and a self made "Free Flowing Self Defence" scenario.

Most students will remain at this level for 6 months or so.

The black belt syllabus is to be used for this and all future gradings. The file is available for download on the website.

Training frequency:

At least four times a week plus home practice is recommended.

Special requirements:

Sparring class – Students must have attended a minimum of 15 sparring sessions over the previous 4 months.

Team Tournament – All students must enter at least one Team Tournament a year.

Passed the beep test at sparring. Know Koryo step by step in Korean Have their completed essay and will be tested on their theory. Have already participated in a black belt grading in some way.

Black Belt grading selections:

During the term, and especially towards the end of term, during the review weeks, students will be assessed and upon attaining the level required, the student will be recommended to grade.

Higher Dan Gradings

All higher Dan gradings follow the same format as the CDB to Black.



Meaning of Taeguk Poomse

Poomse (Patterns)

Poomse is a method of solo training for developing and practising movements against an imaginary opponent. The practitioner is able to concentrate all their thoughts and efforts in a precise way, without the distraction of having to re adjust for an opponent.

Taeguk

Taeguk translates as "the great absolute". The blue and red yin and yang symbol represents the balance and harmony between all life forces. The character for Taeguk means "a king".

Taeguk 1 (Il Jang)

Symbolises heaven, and the basic actions of Taekwondo.

Taeguk 2 (E Jang)

Symbolises internal strength and external gentleness.

Taeguk 3 (Sam Jang)

Symbolises fire, meaning development of training attitude.

Taeguk 4 (Sa Jang)

Symbolises thunder, meaning great power and dignity.

Taeguk 5 (O Jang)

Symbolises wind, meaning both mighty force and calmness.

Taeguk 6 (Yuk Jang)

Symbolises water, meaning constant flow and flexibility.

Taeguk 7 (Chil Jang)

Symbolises a mountain, meaning the spirit of firmness and strength.

Taeguk 8 (Pal Jang)

Symbolises earth, meaning the beginning and the end.

Meaning of Black Belt Poomse

Koryo

Koryo poomse is represented by the character "Seonbae", which symbolises a learned person, who is characterised by a strong martial, as well as a virtuous spirit.

Keumgang

Keumgang poomse is represented by the character meaning "a mountain" and is named after Mount Keumgang, (also meaning diamond) in the Korean Peninsula. It is interpreted as signifying "hardness".

Taebek

Taebek is the name of a mountain in Korea. It translates as "Bright Mountain" and is considered to be where the Korean nation was founded. Taebek poomse is represented by the character symbolising humanitarian ideals.

Pyongwon

Pyongwon is represented by the character meaning "one", symbolising a vast, stretched out plain, the place where human beings live their life.

Sipjin

The character for Sipjin means "ten", and was derived from the principle of longevity, which advocates there are ten aspects of long life. The poomse Sipjin symbolises ceaseless development.

Jitae

Jitae symbolises mankind as the connection between heaven and earth. The earth hides its greatest power deep within its fiery core, occasionally permitting it to well up and shake civilisation, reminding mankind of its frailties.

Chonkwon

Chonkwon expresses sky, the root of everything in the universe itself and the imaginary world that has its being in the sky.

It symbolises creation, change and completion of the cosmos.

Taekwondo history

37 BC: Taekwondo was derived from some of the worlds oldest martial arts, dating back 2000 years to the Koryo Dynasty. Two of Taekwondo's original names were Subak and Taekkyon.

1920: Japan invaded Korea and Taekwondo was outlawed.

1945: Korea regained its independence

1946: A conference was held to develop Taekwondo to be taught in schools, kwans and the military, then called Korean Karate.

1955: Taekwondo the name was chosen, which means the art of hand and foot fighting.

1961: The Korean Taekwondo Association was formed.

1972: The World Taekwondo Headquarters was formed, known as Kukkiwon and the Australian Taekwondo Association (ATA) was formed.

1973: The 1st World Taekwondo Championships were held in Korea and The World Taekwondo Federation (WTF) formed, with the ATA as a founding member.

1980: Taekwondo was recognised as an Olympic sport.

1988-96: Taekwondo was an Olympic demonstration sport in Korea, Spain and Atlanta.

1995: Taekwondo Australia formed at the Unification Games between the ATA, the ATU and the ATF. Founding president of Taekwondo Australia was Mr. Young Dai Cho, 9th Dan.

2000: Taekwondo becomes an official medal Olympic sport in Sydney, Australia. Australia won two medals at these games, Lauren Burns won gold and Daniel Trenton won silver.

2005: Team Taekwondo was established.



Grading Requirements Red 3 grading to Cho Dan Bo

Patterns

Ill, Ee, Sam, Sa, O, Yuk, Chil and Pal Jang.

Punching/Kicking mitt routines

Punching No.3 + all Kicking mitt routines

Kicking

Triple Kicks: Front, Roundhouse and Side

One Step Sparring

Attacker: Body punch / Face punch / Front kick / Roundhouse kick Defender: Avoid or block with contact, counter x7 without contact

One Step Self Defence

Against a Front Kick Against a Roundhouse Kick

Sparing

Full contact with protective gear (One Round)

Board Breaking

Advancing, jumping turning side kick.





Cho Dan Bo to 1st Dan/Poom Name	
Poomse All Taeguk poomse, Koryo	/10
Koryo step by step in Korean	/10
Punching/Kicking mitt routines Punching No.3 + all Kicking mitt routines	/10
Kicking Triples: Front, Round, Side. Low sweep, middle spin, high spin.	/10
One Step Sparring Attacker: Body punch / Face punch / Front kick / Roundhouse kick Defender: Avoid or block with contact, counter x7 without contact	/10
One step self defence Against Front kick / Roundhouse kick	/10
Weapons defence Short knife stab / Lunging knife stab / Reverse knife slash / Overhead club attack	/10
Free Flowing Defence Self made scenario defence with one or more partners (minimum 7 defence)	/10
Board Breaking 2x combination (one must be spinning or turning kick)	/10
Full Contact Sparring Full contact with protective gear (10x 30 second rounds, 1x round 2 on 1)	/10
General Knowledge and Yong-o Meaning of Taeguk / Meaning of all Teaguk Poomse / Meaning of Koryo Taekwondo history / General Terminology Submit essay on Taekwondo	/10
Total Score	
Average Sc	core Pass Score 7



Poomse All Taeguk poomse, Koryo, Keumgang	/10
Keumgang step by step in Korean	/10
Punching/Kicking mitt routines	/10
Kicking Roundhouse / Spinhook, one action to paddle mitts. Double Side Kicks (knee, body) with: Jumping turning back, Jumping Turning Side, Jumping Turning Spinhook	/10
Two Step Sparring Attacker: Body Punch, Face Punch, Front Kick, Roundhouse, Side Kick Defender: Avoid or block with contact, counter x5 without contact.	/10
Weapons Wheel Defend against 4 in a circle, disarm with arm bars. Middle Knife stab, Forehand knife slash, Knife downward stab, Forehand clu	/10
Weapons handling Sword pattern	/10
Unarmed defence 2 attackers: Bear Hug and Face Punch Headlock choke hold from behind and two hand grab from front	/10
Free Flowing Defence Self made scenario defence with one or more partners (minimum 7 defences	/10
Board Breaking 3x combination (one must be jumping, one must be spinning or turning kick	/10
Full Contact Sparring Full contact with protective gear (10x 30 second rounds, 1x round 2 on 1)	/10
General Knowledge and Yong-o Meaning of Taeguk / Meaning of all Teaguk Poomse / Meaning of Koryo / Meaning of Taekwondo history / General Terminology Submit essay (speech) on your Taekwondo journey	-
Total ScoreAverage Sco	re(Pass 7)

SELF CONS
blackbeltclub by
T. AS JUNOOD . LIMING BY

Name_____

2nd Dan to 3rd Dan/Poom /10 Poomse All Taeguk poomse, Koryo, Keumgang, Taebek **Taebek step by step in Korean** /10 **Punching/Kicking mitt routines** /10 /10 **Kicking** Advancing front foot cut kicks x2 with: Axe kick, Reverse roundhouse, Spinhook. Advancing jumping turning spinhook into Low sweep, Jumping spinhook against paddle mitts. Two Step Sparring Attacker: Body Punch, Face Punch, Front Kick, Roundhouse, Side Kick Defender: Avoid or block with contact, counter x5 without contact **Weapons Wheel** /10 Defend against 8 in a circle. In order: Middle Knife stab, Forehand knife slash, Knife downward stab, Forehand club Short knife stab, Lunging knife stab, Reverse knife slash, Overhead club attack **One on One Weapons Defence** /10 Knife to throat, Gun attack x2. **Weapons Handling** /10 Sword pattern Nunchuck pattern (your choice from Yong Muki syllabus – minimum yellow belt) **Unarmed Defence** /10 Throws against two handed grab: Over hip, Over shoulder. Free Flowing Defence Self made scenario defence with one or more partners (minimum 7 defences) **Board Breaking** 4x combination (one must be jumping, one must be spinning or turning kick) **Full Contact Sparring** Full contact with protective gear (10x 30 second rounds, 1x round 2 on 1) **General Knowledge and Yong-o** Meaning of Taeguk / Meaning of all Teaguk Poomse / Meaning of Koryo / Meaning of Kuemgang / Meaning of Taebek Taekwondo history / General Terminology Submit essay (speech) on your Taekwondo journey

Name				
3rd D	an to	4th	Dan	



Poomse	/10
All Taeguk poomse, Koryo, Keumgang, Taebek, Pyongwon.	
Pyongwon step by step in Korean	/10
Punching/Kicking mitt routines	/10
Kicking Slide counter x2, Jump back kick x2, Step spinning round x2, Step spinhook Spinning roundhouse to head on paddle mitt Flying side kick over people (length of body) to a kick shield High jump kick to paddle mitt (own height in back stance plus arms length)	
Two Step Sparring Attacker: Body Punch, Face Punch, Front Kick, Roundhouse, Side Kick Defender: Avoid or block with contact, counter x5 without contact	/10
Weapons Wheel Defend against 8 in a circle. In order: Middle Knife stab, Forehand knife slash, Knife downward stab, Forehand clu Short knife stab, Lunging knife stab, Reverse knife slash, Overhead club atta	
Weapons handling Sword pattern Nunchuck pattern (your choice from Yong Muki syllabus – minimum yellow be Bo Pattern (your choice from Yong Muki syllabus – minimum yellow belt)	/10 elt)
Free Flowing Defence Self made scenario defence with one or more partners (minimum 7 defences	/10
Unarmed Defence As determined by examiner	/10
Board Breaking 5x combination (one must be jumping, one must be spinning or turning kick	/10
Full Contact Sparring Full contact with protective gear (10x 30 second rounds, 1x round 2 on 1)	/10
General Knowledge and Yong-o Meaning of Taeguk / Meaning of all Teaguk Poomse / Meaning of Koryo, Kuemgan and Pyongwon. Taekwondo history / General Terminology Submit essay (speech) on your Taekwondo journey	/10 ng, Taebek
Total Score Average Score	(Pass 7)



Name____

4th Dan to 5th Dan

Poomse All Taeguk poomse, Koryo, Keumgang, Taebek, Pyongwon, Sipjin.	/10
Sipjin step by step in Korean	/10
Punching/Kicking mitt routines	/10
Kicking Slide counter x2, Jump back kick x2, Step spinning round x2, Step spinhook Spinning roundhouse to head on paddle mitt Flying side kick over people (length of body) to a kick shield High jump kick to paddle mitt (own height in back stance plus arms length	
Two Step Sparring Attacker: Body Punch, Face Punch, Front Kick, Roundhouse, Side Kick Defender: Avoid or block with contact, counter x5 without contact	/10
Weapons Wheel Defend against 8 in a circle. In order: Middle Knife stab, Forehand knife slash, Knife downward stab, Forehand clu Short knife stab, Lunging knife stab, Reverse knife slash, Overhead club atta	
Weapons handling Sword pattern Nunchuck pattern (your choice from Yong Muki syllabus – minimum yellow b Bo Pattern (your choice from Yong Muki syllabus – minimum yellow belt)	•
Free Flowing Defence Self made scenario defence with one or more partners (minimum 7 defence	/ 10 es)
Unarmed Defence As determined by examiner	/10
Board Breaking 5x combination (one must be jumping, one must be spinning or turning kic	/10
Full Contact Sparring Full contact with protective gear (10x 30 second rounds, 1x round 2 on 1)	/10
General Knowledge and Yong-o Meaning of Taeguk / Meaning of all Teaguk Poomse / Meaning of Koryo, Kuemgar Pyongwon, Sipjin. Taekwondo history / General Terminology Submit essay (speech) on your Taekwondo journey	/10 ng, Taebek
Total Score Average Sco	re



Name______ 5th Dan to 6th Dan

5th Dan to 6th Dan	ANDO-TIRITA
Poomse All Taeguk poomse, Koryo, Keumgang, Taebek, Pyongwon, Sipjin, Jitae.	/10
Jitae step by step in Korean	/10
Punching/Kicking mitt routines	/10
Kicking Slide counter x2, Jump back kick x2, Step spinning round x2, Step spinhook x2 (Spinning roundhouse to head on paddle mitt Flying side kick over people (length of body) to a kick shield High jump kick to paddle mitt (own height in back stance plus arms length	` ,
Two Step Sparring Attacker: Body Punch, Face Punch, Front Kick, Roundhouse, Side Kick Defender: Avoid or block with contact, counter x5 without contact	/10
Weapons Wheel Defend against 8 in a circle. In order: Middle Knife stab, Forehand knife slash, Knife downward stab, Forehand cl Short knife stab, Lunging knife stab, Reverse knife slash, Overhead club att	
Weapons handling Sword pattern Nunchuck pattern (your choice from Yong Muki syllabus – minimum yellow l Bo Pattern (your choice from Yong Muki syllabus – minimum yellow belt)	•
Free Flowing Defence Self made scenario defence with one or more partners (minimum 7 defence	/10 res)
Unarmed Defence As determined by examiner	/10
Board Breaking 5x combination (one must be jumping, one must be spinning or turning kid	/10 ck)
Full Contact Sparring Full contact with protective gear (10x 30 second rounds, 1x round 2 on 1	/10
General Knowledge and Yong-o Meaning of Taeguk / Meaning of all Teaguk Poomse / Meaning of Koryo, Kuemga Pyongwon, Sipjin. Jitae. Taekwondo history / General Terminology Submit essay (speech) on your Taekwondo journey	/10 ing, Taebek,

SEVERANCE · SELF CON
blackbeltclub in the blackbeltclub
blackbeltclub No Market No.
AV SPRITICOURTE SERVICES

_/10

Pass Score 7

Name_____ 6th Dan to 7th Dan

Poomse /10 All Taeguk poomse, Koryo, Keumgang, Taebek, Pyongwon, Sipjin, Jitae, Chonkwon. **Chonkwon step by step in Korean** /10 **Punching/Kicking mitt routines** /10 Kicking Slide counter x2, Jump back kick x2, Step spinning round x2, Step spinhook x2 (x4 sets) Spinning roundhouse to head on paddle mitt Flying side kick over people (length of body) to a kick shield High jump kick to paddle mitt (own height in back stance plus arms length) /10 **Two Step Sparring** Attacker: Body Punch, Face Punch, Front Kick, Roundhouse, Side Kick Defender: Avoid or block with contact, counter x5 without contact **Weapons Wheel** /10 Defend against 8 in a circle. In order: Middle Knife stab, Forehand knife slash, Knife downward stab, Forehand club Short knife stab, Lunging knife stab, Reverse knife slash, Overhead club attack Weapons handling /10 Sword pattern Nunchuck pattern (your choice from Yong Muki syllabus – minimum yellow belt) Bo Pattern (your choice from Yong Muki syllabus – minimum yellow belt) Free Flowing Defence Self made scenario defence with one or more partners (minimum 7 defences) **Unarmed Defence** /10 As determined by examiner

Board Breaking

5x combination (one must be jumping, one must be	spinning or turning kick)
Full Contact Sparring Full contact with protective gear (10x 30 second rou	/10 unds, 1x round 2 on 1)
Total Score	Average Score

Black Belt Punching Mitt Routines

Black Belt Punching

(jab, cross, hook, duck) x10

Black Belt Kicking No.1

(switch back roundhouse) x6

Black Belt Kicking No.2

(double round off back, jumping back kick) x6

Black Belt Kicking No.3

(roundhouse to body - body, reverse roundhouse to head) x4

Black Belt Kicking No.4

(step back, spinning roundhouse) x6

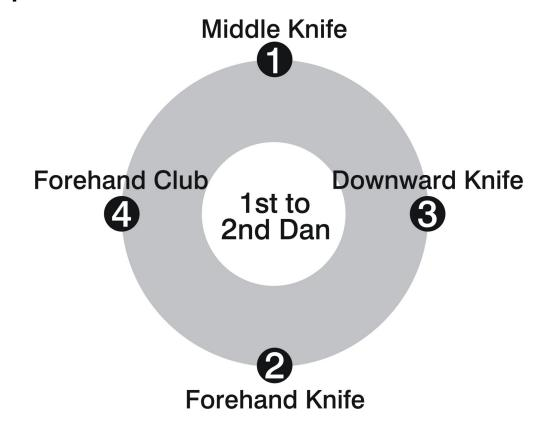
Black Belt Kicking No.5

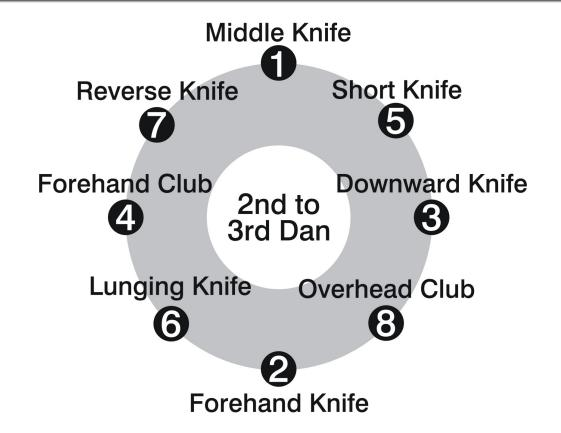
(double round off the front, jumping spinhook) x6

Black Belt Kicking No.6

(step back, spinning crescent) x6

Weapons Wheel





Koryo

Tong Milgi Seogi Jumbi

Dwit Gubi Sonnal Momtong Makgi Dubon Yop Chagi

Ap Gubi Han Sonnal Bakgat Mok Chigi Momtong Jirugi

Dwit Gubi Momtong Makgi

Dwit Gubi Sonnal Momtong Makgi Dubon Yop Chagi

Ap Gubi Han Sonnal Bakgat Mok Chigi Momtong Jirugi

Dwit Gubi Momtong Makgi

Ap Gubi Han Sonnal Arae Makgi Kahl Jebi

Ap Chagi Ap Gubi Han Sonnal Arae Makgi Kahl Jebi

Ap Chagi Ap Gubi Han Sonnal Arae Makgi Kahl Jebi (Kihap)

Ap Chagi Ap Gubi Murup Gokgi Ddora

Ap Gubi An Palmok Momtong Hechyo Makgi

Ap Chagi Ap Gubi Murup Gokgi

Ap Seogi An Palmok Momtong Hechyo Makgi Ddora

Juchum Seogi Han Sonnal Yop Makgi Pyojok Jirugi

Ap Koa Seogi Yop Chagi

Ap Gubi Pyon Songut Jaechyo Djirugi

Ap Seogi Arae Makgi

Ap Seogi Batangson Nullo Makgi

Jucham Seogi Palgup Yop Chigi Han Sonnal Yop Makgi Pyojok Jirugi

Ap Koa Seogi Yop Chagi

Ap Gubi Pyon Songut Jaechyo Djirugi

Ap Seogi Arae Makgi

Ap Seogi Batangson Nullo Makgi

Juchum Seogi Palgup Yop Chigi

Moa Seogi Me Jumok Chigi Ddora

Ap Gubi Han Sonnal Bakgat Mok Chigi Han Sonnal Arae Makgi

Ap Gubi Han Sonnal Mok Chigi Han Sonnal Arae Makgi
Ap Gubi Han Sonnal Mok Chigi Han Sonnal Arae Makgi

Ap Gubi Kahl Jebi (Kihap) Parro Tong Milgi Seogi

Keumgang

Jumbi

Ap Gubi An Polmok Montong Heychyo Makgi

Ap Gubi Batangson Tok Chigi
Ap Gubi Batangson Tok Chigi
Ap Gubi Batangson Tok Chigi

Dwit Gubi Han Sonnal Momtong Makgi
Dwit Gubi Han Sonnal Momtong Makgi
Dwit Gubi Han Sonnal Momtong Makgi

Hakdari Seogi Keumgang Makgi Kun Dol Djogi

Juchum Seogi Kun Dol Djogi Ddora

Juchum Seogi Kun Dol Djogi

Juchum Seogi Santul Makgi (Kihap) Ddora Juchum Seogi An Polmok Momtong Heychyo Makgi

Narani Seogi Arae Heychyo Makgi

Juchum Seogi Santul Makgi

Hakdari Seogi Keumgang Makgi Kun Dol Djogi

Juchum Seogi Kun Dol Djogi Ddora

Juchum Seogi Kun Dol Djogi

Hakdari Seogi Keumgang Makgi Kun Dol Djogi

Juchum Seogi Kun Dol Djogi Ddora

Juchum Seogi Kun Dol Djogi

Juchum Seogi Santul Makgi (Kihap) Ddora

Juchum Seogi An Polmok Momtong Heychyo Makgi

Narani Seogi Arae Heychyo Makgi

Juchum Seogi Santul Makgi

Hakdari Seogi Keumgang Makgi Kun Dol Djogi

Juchum Seogi Kun Dol Djogi Ddora

Juchum Seogi Kun Dol Djogi Parro Narahni Seogi

Taebek

Jumbi

Bom Seogi Sonnal Arae Heychyo Makgi

Ap Chagi Ap Gubi Dubon Momtong Jirugi

Bom Seogi Sonnal Arae Heychyo Makgi

Ap Chagi Ap Gubi Dubon Momtong Jjirugi

Ap Gubi Jebi Poom Mok Chigi

Ap Gubi Dankyo Momtong Jirugi

Ap Gubi Dankyo Momtong Jirugi

Ap Gubi Dankyo Momtong Jirugi (kihap) Ddora

Dwit Gubi Keumgang Momtong Makgi

Dankyo Tok Jirugi Jageun Dol Djogi Momtong Jirugi

Hakdari Seogi Jageun Dol Djogi Yop Chagi, Me Jumok Chigi

Ap Gubi Palgup, Pyojok Chigi

Dwit Gubi Keumgang Momtong Makgi

Dankyo Tok Jirugi Jageun Dol Djogi Momtong Jirugi

Hakdari Seogi Jageun Dol Djogi Yop Chagi, Me Jumok Chigi

Ap Gubi Palgup, Pyojok Chigi

Dwit Gubi Sonnal Momtong Makgi

Ap Gubi Batangson Nullo Maki, Pyon Songut Sewo Djirugi Ddora

Ap Gubi Dankyo Jumok Jebi Ddora

Dwit Gubi Yop Ogul Bakgat Dung Jumok Chigi

Ap Gubi Momtong Jirugi (kihap) Ddora

Ap Gubi Gawi Makgi

Ap Chagi Ap Gubi Dubon Momtong Jirugi

Ap Gubi Gawi Makgi

Ap Chagi Ap Gubi Dubon Momtong Jirugi

Parro Narahni Seogi

Pyongwon

Charyot, Kyongye, Pyongwon, Junbi

Sonnal Arae Heychyo Makgi,

Narahni Seogi Tong Milgi

Dwit Gubi Han Sonnal Arae Makgi

Dwit Gubi Han Sonnal Backgat Momtong Makgi

Ap Gubi Palgup Tok Chigi Ap Chagi

Ddora Yop Chagi

Dwit Gubi Sonnal Momtong Makgi Sonnal Arae Makgi

Juchum Seogi Goduro An Polmok Backgat Ogul Makgi

Dankyo Dung Jumok Chigi (Kihap) Dung Jumok Chigi

Ap Koa Seogi Dubon Palgup Yop Chigi

Juchum Seogi Santul Makgi

Hakdari Seogi Keumgang Makgi

Jageun Dol Djogi Yop Chagi

Ap Gubi Palgup Tok Chigi Ap Chagi

Ddora Yop Chagi

Dwit Gubi Sonnal Momtong Makgi Sonnal Arae Makgi

Juchum Seogi Goduro An Polmok Backgat Ogul Makgi

Dankyo Dung Jumok Chigi (Kihap) Dung Jumok Chigi

Ap Koa Seogi Dubon Palgup Yop Chigi

Juchum Seogi Santul Makgi

Hakdari Seogi Keumgang Makgi

Jageun Dol Djogi Yop Chagi, Yop Jumok Chigi

Ap Gubi Palgup Pyojok Chigi

Parro, Sho

Sipjin

Narahni Seogi Hwangso Makgi Santeul Makgi

Dwit Gubi Sonbadak Kodureo Momtong Bakat Makgi

Ap Gubi Pyonsonkeut Epeotzireugi Momtong Dubon Jireugi

Juchum Seogi Hecho Santeul Makgi

Jucham Seogi Yop Jireugi

Juchum Seogi Meongye Chigi

Dwit Gubi Sonbadak Kodureo Momtong Bakat Makgi

Ap Gubi Pyonsonkeut Epeotzireugi Momtong Dubon Jireugi

Juchum Seogi Hecho Santeul Makgi

Jucham Seogi Yop Jireugi

Juchum Seogi Meongye Chigi

Dwit Gubi Sonbadak Kodureo Momtong Bakat Makgi

Ap Gubi Pyonsonkeut Epeotzireugi Momtong Dubon Jireugi

Dwit Gubi Sonnal Arae Makgi

Ap Gubi Bawimilgi

Jucham Seogi Sonnal Momtong Hecho Makgi Sonnal Arae Hecho Makgi

Arae Hecho Makgi

Ap Gubi Keuloolligi Bawimilgi

Ap Chagi Ap Gubi Chetdari Jireugi Ap Chagi Ap Gubi Chetdari Jireugi

Ap Chagi Dwitkoa Seogi Deungjumeok Kodureo Olgul Apchigi

Ap Gubi Bawimilgi

Beom Seogi Sonnal Otkoreo Are Makgi

Dwit Gubi Sonnal Deung Momtong Makgi

Dwit Gubi Chetdari Jireugi
Dwit Gubi Chetdari Jireugi
Parro Narahni Seogi

Jitae

Narahni Seogi

Dwit Gubi An polmok momtong bakgat makgi

Ap Gubi Ogul makgi

Momtong Jireugi

Dwit Gubi An polmok momtong bakgat makgi

Ap Gubi Ogul makgi

Momtong Jireugi

Ap Gubi Arae makgi

Dwit Gubi Sonnal area makgi

Ap chagi

Dwit Gubi Sonnal area makgi

Momtong bakgat makgi

Ap chagi

Dwit Gubi Sonnal area makgi

Ap Gubi Ogul makgi

Ap Gubi Ogul maki, momtong jireugi

Momtong makgi, momtong makgi

Dwit Gubi Hansonnal area makgi

Ap chagi

Ap Gubi dubon momtong jireugi

Juchum Seogi Hwangso maki

Arae makgi

Hansonnal yop makgi, mejumeok pyojeok chigi

Hakdari Seogi Arae makgi

Yop chagi

Hakdari Seogi Arae makgi

Yop chagi

Ap Gubi Momtong Jireogi

Ap Gubi Momtong Jireogi

Dwit Gubi Sonnal area makgi

Dwit Gubi Sonnal momtong makgi

Dwit Gubi Sonnal area makgi

Dwit Gubi Sonnal momtong makgi

Parro, Shyo

Chonkwon

Narahni Seogi Gyeopson Junbi

Nalgae Pyoegi

Bom Seogi Du Bam Jumeok Chi Jireugi

Ap Gubi Sonal Biteureo Makgi

Gama Jabaggeul Myeo Momtong Jireugi

Sonal Biteureo Makgi

Gama Jabaggeul Myeo Momtong Jireugi

Sonal Biteureo Makgi

Gama Jabaggeul Myeo, Yeop Chagi

Ap Gubi Arae Makgi

Ap Gubi Momtong Jireugi Didora

Dwit Gubi An Palmok Geodeureo Bakkan Maki

Hwidulleo Makgo Jireugi

Dwit Gubi Jeocheon Aemyeo Jabadankyeo Jireugi

Dwit Gubi An Palmok Geodeureo Bakkan Maki

Hwidulleo Makgo Jireugi

Dwit Gubi Jeocheon Aemyeo Jabadankyeo Jireugi

Ap Gubi An Palmok Momtong Biteureo Makgi

Momtong Jireugi

Ap Chagi

Ap Gubi Montong Jireugi Dwit Gubi Sonal Arae Makgi

An Palmok Bakgat Makgi, Geodeureo Arae Makgi

Jugeom Seogi Keumgang Yop Jireugi

Pyojok Chagi, Keumgang Yop Jireugi

Dwit Gubi Pyeonson Santal Arae Makgi

Dwit Gubi Pyeonson Santal Arae Makgi

Bom Seogi Taesan Milgi

Bom Seogi Taesan Milgi

Parro, Shyo